VIASURE

Entamoeba histolytica Real Time PCR Detection Kit

Pathogen and product description

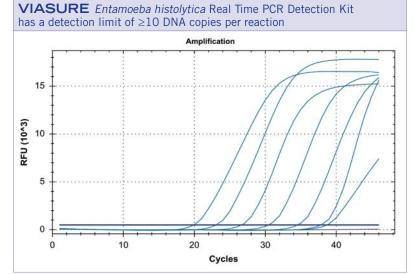
The pathogenic Entamoeba which are found in the human intestinal tract. The WHO estimates that E. histolytica is responsible for 50 million cases of amoebiasis and 100.000 deaths worldwide each year. E. histolytica is morphologically indistinguishable in its cyst and trophozoite stages by microscopy from E. dispar and E. moshkovskii. VIA-SURE Entamoeba histolytica Real Time PCR solves this problem, helping to a clear identification of E. histolytica.

VIAUSURE Entamoeba histolytica Real Time PCR Detection Kit is designed for the diagnosis of amoebiasis caused by Entamoeba histolytica in human stool samples. After DNA insolation, the identification of Entamoeba histolytica is performed by the use of target specific primers and a fluorescent-labeled probe that hybridizes to a conserved region with the 18S rRNA gene.





Analytical sensitivity



Dilution series of Entamoeba histolytica (10^7 - 10^1 copies/rxn) template run on the Bio-Rad CFX96 TouchTM Real-Time PCR Detection System

Components

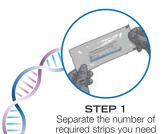
Reagent/Material	Description	Quantity
Entamoeba histolytica 8-well strips	A mix of enzymes, primers-probes, buffer, dNTPs, stabilizers and Internal control in stabilized format	6/12 X 8-well strip
Entamoeba histolytica 96-well plate	A mix of enzymes, primers-probes, buffer, dNTPs, stabilizers and Internal control in stabilized format	1 plate
Rehydration Buffer	Solution to reconstitute the stabilized product	1 vial x 1,8 mL
Entamoeba histolytica Positive Control	Non-infectious synthetic lyophilized DNA	1 vial
Negative Control	Non template control	1 vial x 1 mL
Water RNAse/DNAse free	Water RNAse/DNAse free	1 vial x 1 mL
Tear-off 8-cap strips	Optical caps for sealing wells during thermal cycling	6/12 X 8 cap strip
Shell Frame Grid	Shell Frame Grid	1 or 2

Kit References

Reference	Description
VS-ETH106L	Viasure Entamoeba histolytica Real Time PCR Detection Kit 6 x 8-well strips, low profile
VS-ETH106H	Viasure Entamoeba histolytica Real Time PCR Detection Kit 6 x 8-well strips, high profile
VS-ETH112L	Viasure Entamoeba histolytica Real Time PCR Detection Kit 12 x 8-well strips, low profile
VS-ETH112H	Viasure Entamoeba histolytica Real Time PCR Detection Kit 12 x 8-well strips, high profile
VS-ETH113L	Viasure Entamoeba histolytica Real Time PCR Detection Kit 96-well plate, low profile
VS-ETH113H	Viasure Entamoeba histolytica Real Time PCR Detection Kit 96-well plate, high profile

Work Flow

One-step rehydration of wells and add your extracted DNA






STEP 2
Add 15 µl of rehydration buffer into each well



STEP 3
Add 5 µl of DNA sample /
positive control / negative control



Load the strips into the thermocycler and run the specified protocol



STEP 5
Interpretate results



MED
ISO 13485